#### **Ruíjie** | Reyce

# RG-RAP6262(G) Reyee Wi-Fi 6 AX1800 Outdoor Omni-directional Access Point

DATASHEET



#### Highlights

- 'UFO' design, a perfect blend of Wi-Fi 6 technology and artwork
- IP68 protection, rock-solid in harsh environments
- Omni-directional coverage with long range
- Easily add extra outdoor Wi-Fi with Reyee Mesh
- Rack-separated mounting design, easily installation on high


## Highlight Features



### Highlight Features

#### **Omni-directional Coverage with Long Range**

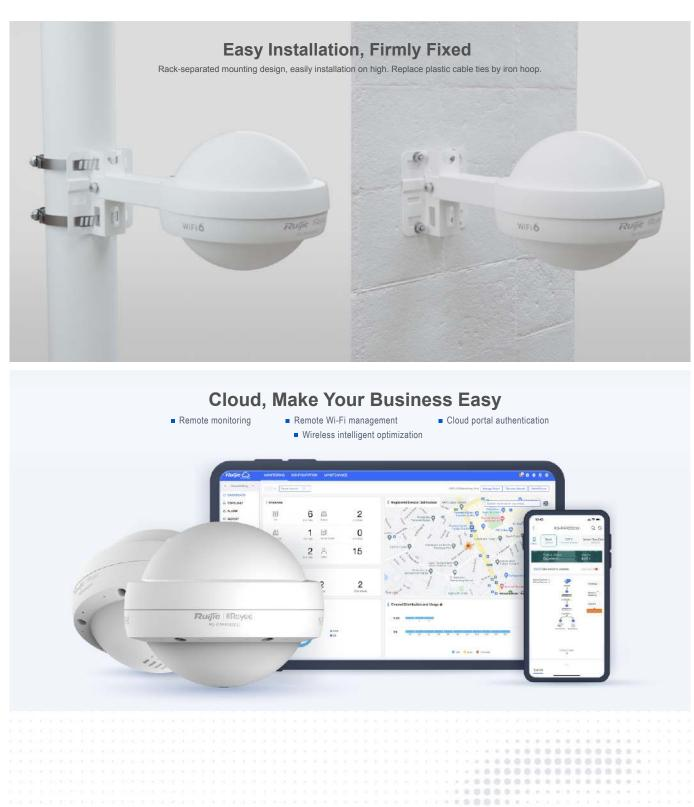
Built-in 4 high gain antennas, supports full coverage with radius of 100 meters at 2.4GHz, and 300 meters at 5GHz\*.







#### Highlight Features



...........

......... ............

000

0



	Basic Feature	
Wi-Fi Standards	Wi-Fi 6 (IEEE 802.11ax) Wi-Fi 5 (IEEE 802.11ac Wave2) Wi-Fi 4(IEEE 802.11n)	
RF Design	2.4 GHz, 2 × 2, MU-MIMO 5 GHz, 2 × 2, MU-MIMO	
Max. Wi-Fi Speed	2.4 GHz: 574 Mbps 5 GHz: 1201 Mbps	
Antenna	4	
Antenna Type	Built-in Omnidirectional	
Antenna Gain	2.4 GHz: 3 dBi 5 GHz: 4 dBi	
Transmit Power	EIRP $\leq 26 \text{ dBm}(2.4 \text{ GHz})$ $\leq 25 \text{ dBm}(5 \text{ GHz})$ country-specific restrictions apply Myamar: 2400 MHz~2483.5 MHz $\leq 20 \text{ dBm}$ 5150 MHz~5350 MHz $\leq 23 \text{ dBm}$ 5470 MHz~5850 MHz $\leq 25 \text{ dBm}$ Thailand: 2400 MHz~2483.5 MHz $\leq 20 \text{ dBm}$ 5150 MHz~5350 MHz $\leq 23 \text{ dBm}$ 5470 MHz~5350 MHz $\leq 23 \text{ dBm}$ 5470 MHz~5725 MHz $\leq 25 \text{ dBm}$ 5470 MHz~5850 MHz $\leq 30 \text{ dBm}$	
Fixed Ports	2 × 10/100/1000 Base-T	
Max. Clients	256	
Recommended Clients	100	
Max. SSIDs	8	
Software Feature		
WLAN Basic Features		
SSID Hiding	$\checkmark$	
Power Adjustment	$\checkmark$	
Roaming	Layer 2 Roaming Layer 3 Roaming	



	Software Feature		
WLAN Basic Features			
OFDMA	$\checkmark$		
Target wake time (TWT)*	$\checkmark$		
WMM	$\checkmark$		
Radar Signal Detection and Frequency Hopping	$\checkmark$		
	WLAN Security		
Security Mode	WPA-PSK, WPA2-PSK, WPA/WPA2-PSK;		
Blacklist and Whitelist	$\checkmark$		
	Enhanced User Experience		
Wi-Fi Optimization	$\checkmark$		
Automatic RF adjustment via the platform	$\checkmark$		
User Isolation	Layer 2 User Isolation		
STA limit	$\checkmark$		
Removing Low-RSSI STAs	$\checkmark$		
Configuring STAs' RSSI Threshold	$\checkmark$		
Average Speed Threshold	$\checkmark$		
Adjusting Sending Rate of Beacon and Probe Response	$\checkmark$		
Syslog Recording Why Users Lose Connection	$\checkmark$		
Auto Channel and Power Adjustment on Cloud	$\checkmark$		
RSSI Threshold for STA Access	$\checkmark$		
Quick channel adjustment (auto channel selection)	$\checkmark$		



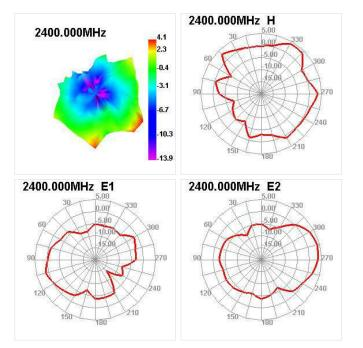
Software Feature		
	Networks	
Network Access Mode	DHCP Client	
VLAN	$\checkmark$	
System		
Cloud Management	$\checkmark$	
App Management	$\checkmark$	
App Upgrade	$\checkmark$	
App Restart	$\checkmark$	
Scheduled Restart	$\checkmark$	
Local Upgrade	$\checkmark$	
Online Upgrade	$\checkmark$	
Factory Reset	$\checkmark$	
	WLAN Features	
Frequency Bandwidth	2.4 GHz: 20/40 MHz 5 GHz: 20/40/80 MHz	
Recommended Wi-Fi Coverage Radius	2.4 GHz: 50m, 5 GHz: 150m	
Max. Wi-Fi Coverage Radius	2.4 GHz: 100m, 5 GHz: 300m	
Operation Frequency Bands	802.11b/g/n/ax: 2.400 GHz to 2.483 GHz 802.11a/n/ac: 5.150 GHz to 5.350 GHz 802.11a/n/ac/ax: 5.470 GHz to 5.725 GHz , 5.725 GHz to 5.850 GHz country-specific restrictions apply	
Receive Sensitivity		
Physical		
LED Indicator	3 × System LED Indicator	
Buttons	1 × Reset Button	



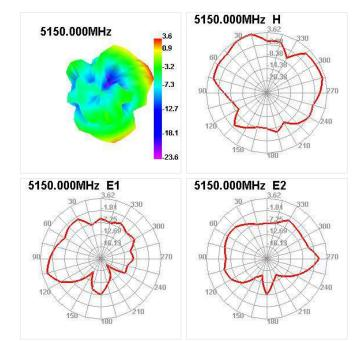
Physical		
Dimensions (W x D x H)	200 mm × 220 mm × 166 mm (Without Mounting Bracket)	
Weight	1.2 kg (Without Mounting Bracket)	
Power		
Power Supplies	IEEE 802.3at PoE DC 12V/1.5A	
Power Consumption	≤ 18W	
DC Port Dimensions	Outer Diameter: 5.5 mm Inner Diameter: 2.1 mm Length: 10 mm	
Environmental		
Operating Temperature	-30°C to 65°C	
Storage Temperature	-40°C to 85°C	
Operating Humidity	0% to 100% (Noncondensing)	
Storage Humidity	0% to 100% (Noncondensing)	
IP(Ingress Protection)	IP68	
Port Surge	4 kV	
MTBF	>250000H	



2.4GHz Pattern:







#### Package Contents

Package Information	RG-RAP6262(G)
RG-RAP6262(G) Access Point	1
User Manual	1
Pole Clamps	2
Mounting Plate	1
Expansion Bolts (M8*60)	4
M8*20 Screws	2
Cable Glands (Pre-installed)	2
Connecting Rod (Pre-installed)	1
Warranty Card	1
Package Weight	2.94 kg
-	-

Package Dimension (w x d x h)

466 mm x 257 mm x 217 mm

### Rujje Rcycc

Redefine your easy network

#### Copyright ©2000-2022 Ruijie Networks Co., Ltd. All rights reserved.

No part of this document may be reproduced or transmitted in any form or any means without prior written consent of Ruijie Networks Co., Ltd.

#### Notice

This content is applicable only to regions outside the China mainland. Ruijie Networks Co., Ltd. reserves the right to interpret this content.

The information contained herein is subject to change without notice. Nothing herein should be construed as constituting an additional warranty. Ruijie Networks Co., Ltd. shall not be liable for technical or editorial errors or omissions contained herein.



Ruijie Networks Co., Ltd Floor 11, East Wing, Zhongyipengao Plaza, No.29 Fuxing Road, Haidian District, Beijing China Website: https://www.ruijienetworks.com